



# MOD-SD MMC development board User's manual



Pb-free, Green All boards produced by Olimex are ROHS compliant

Revision B, November 2013
Copyright(c) 2013, OLIMEX Ltd, All rights reserved

## **INTRODUCTION:**

MOD-SDMMC is module board with SD/MMC connector on it. The board is excellent extension for development boards without SD/MMC, but with UEXT. You can connect the board via its 10 pin cable to the UEXT of another board and enjoy the enormous variety of SD/MMC applications.

#### **BOARD FEATURES:**

- UEXT connector
- BAT connector
- SD/MMC\_SOCKET
- 10 pin cable for the UEXT connector
- FR-4, 1.5 mm, red soldermask, component print
- Dimensions:38.00 x 31.00mm (1.50 x 1.22")

## **ELECTROSTATIC WARNING:**

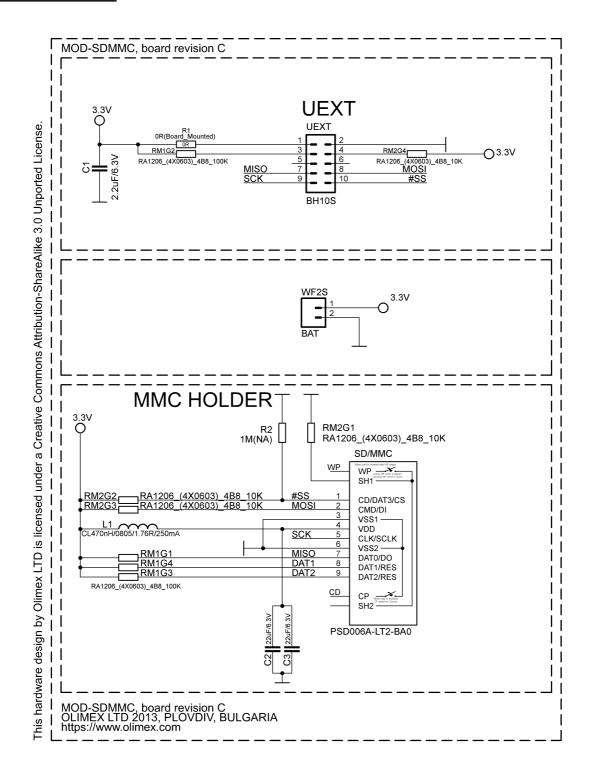
The MOD-SDMMC board is shipped in protective anti-static packaging. The board must not be subject to high electrostatic potentials. General practice for working with static sensitive devices should be applied when working with this board.

## **BOARD USE REQUIREMENTS:**

**Cables:** The boards is shipped with 10 pin cable for the UEXT connector.


**Hardware:** Some of OLIMEX's boards with UEXT.

# **SCHEMATIC:**



You can find a searchable schematic at the web page of the MOD-SDMMC.

# **BOARD LAYOUT:**



# **POWER SUPPLY CIRCUIT:**

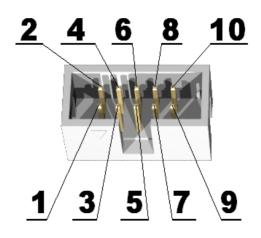
MOD-SD\_MMC can take power from:

- + 3.3V via BAT connector.
- UEXT connector

# **EXTERNAL CONNECTORS DESCRIPTION:**

# **UEXT:**

Pin #	Signal Name
1	3.3V
2	GND
3	WP
4	СР
5	DAT1
6	DAT2
7	MISO
8	MOSI
9	SCK
10	#SS



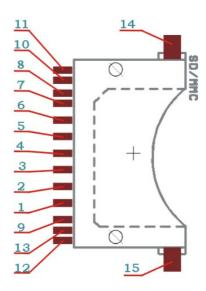
# **BAT**

Pin #	Signal Name
1	VCC
2	GND

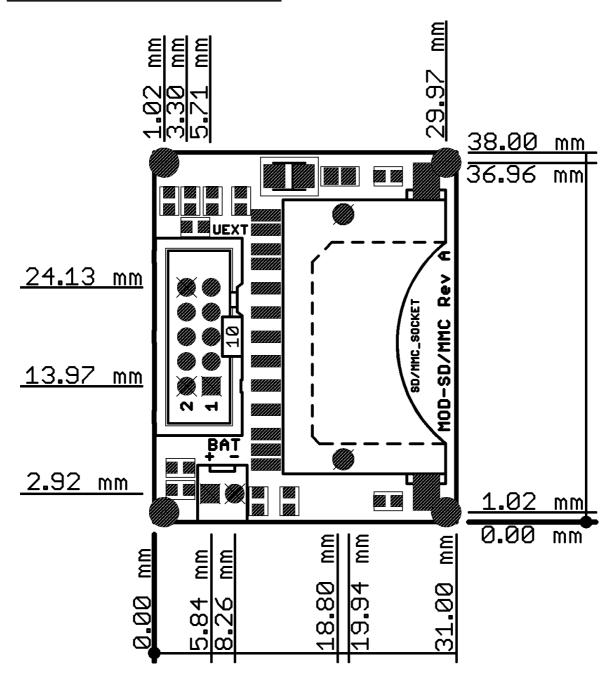


# SD/MMC:

Pin #	Signal Name
1	#SS
2	MOSI
3	GND
4	VCC
5	SCK
6	GND
7	MISO
8	DAT1
9	DAT2
10	WP
11	pull-down
12	pull-down
13	СР
14	pull-down
15	pull-down



# **MECHANICAL DIMENSIONS:**



# **ORDER CODE:**

#### MOD-SDMMC - assembled and tested board

#### How to order?

You can order directly from our web shop or via our distributors. Check our web site <a href="https://www.olimex.com">https://www.olimex.com</a> for more info.

## **Revision history:**

Board's revision: Rev. A, April 2011

Rev. C, November 2013

Manual's revision: Rev. Initial, June 2011

Rev. B, November 2013

#### Disclaimer:

© 2013 Olimex Ltd. All rights reserved. Olimex®, logo and combinations thereof, are registered trademarks of Olimex Ltd. Other terms and product names may be trademarks of others. The information in this document is provided in connection with Olimex products. No license, express or implied or otherwise, to any intellectual property right is granted by this document or in connection with the sale of Olimex products.

Neither the whole nor any part of the information contained in or the product described in this document may be adapted or reproduced in any material from except with the prior written permission of the copyright holder.

The product described in this document is subject to continuous development and improvements. All particulars of the product and its use contained in this document are given by OLIMEX in good faith. However all warranties implied or expressed including but not limited to implied warranties of merchantability or fitness for purpose are excluded.

This document is intended only to assist the reader in the use of the product. OLIMEX Ltd. shall not be liable for any loss or damage arising from the use of any information in this document or any error or omission in such information or any incorrect use of the product.